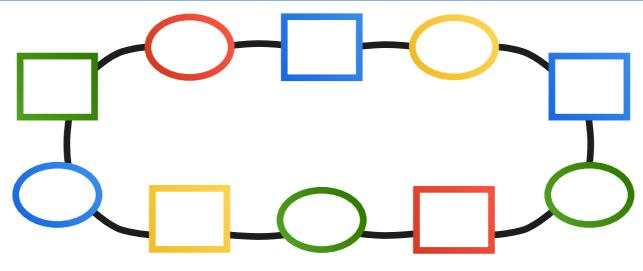
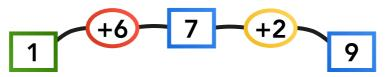
TUESDAY - ACTIVITY 1



Copy or print the bracelet or draw your own

Write any numbers between 1 and 10 in the rectangles, then write in the appropriate operation in the circle going clockwise round the bracelet. For example:



Extend this to numbers to 20, 100.

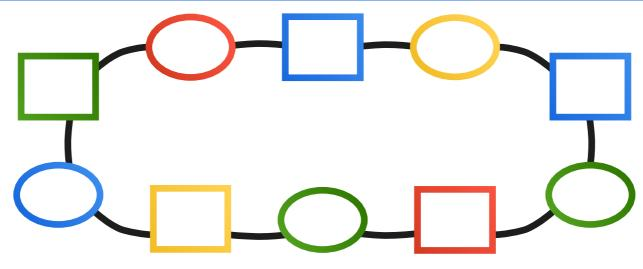
Can you make the bracelet shorter or longer?



iLearn EDUCATION

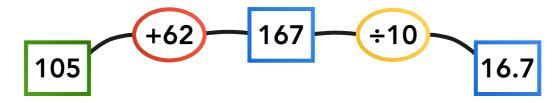
www.ilearn.co.nz

TUESDAY - ACTIVITY 2



Copy or print the bracelet or draw your own

Write any two or three digit number in the rectangles, then write in the appropriate operation in the circle going clockwise round the bracelet. Try multiplying and dividing by 10, 100, 1000. You could also try decimal numbers. For example:







www.ilearn.co.nz